vMedia 3.2

Presented by Luis Gomez







Resources

- Software Tips from previous vConnects
 - Help Center (https://vportal.vertican.com/help-center) > Self-Help
 Resources > vMedia Help > How To
- Current vConnect Software Tips:
 - https://www.vertican.com/vconnect/#tips

vMedia 3.2.x

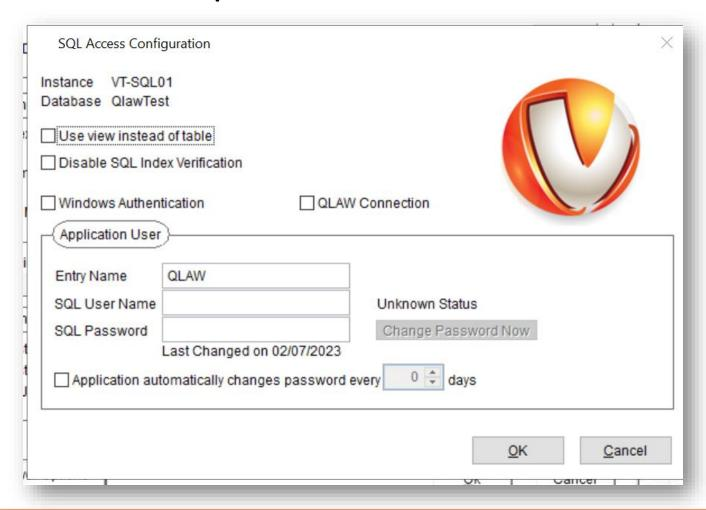
- Full integration with Q-LawE
- License Manager enhancements
- vAdmin new administration console
- SQL Server databases
- Cosmetic & usability enhancements
- vDiagnostics
- Vertican Support Access (VSA)



Full Integration with Q-LawE

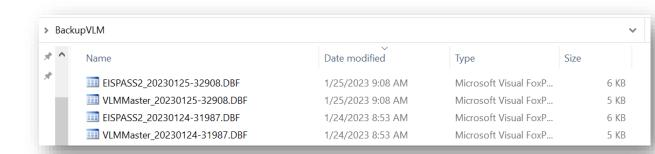
- Leverage both vMedia & Q-LawE features
- Q-LawE Scandoc
 - Q-LawE stores metadata here
 - vMedia will share the same metadata & documents
 - Scan / Add Media through either product
 - Search / View Media through either product
- SQL Server Options
 - Use view instead of table
 - Disable SQL Index Verification
 - Windows authentication
 - QLAW Connection Indicator that Q-LawE is connected

Q-LawE SQL Setup




License Manager Enhancements

- License Manager
 - Grace periods extended
 - 7 days for end of month renewal
 - 21 days for vPortal to be unavailable
 - Collection-Master gets 1 free Administrator
 - License Database integrity improved
 - Less likely to become corrupted, and code added to rebuild if damaged
 - BackupVLM Folder
- New Buttons
 - Refresh Product List
 - Add recently purchased products
 - Erase Product Named Users
 - Reset Named users list (In case of damaged database)



LicenseManager.exe

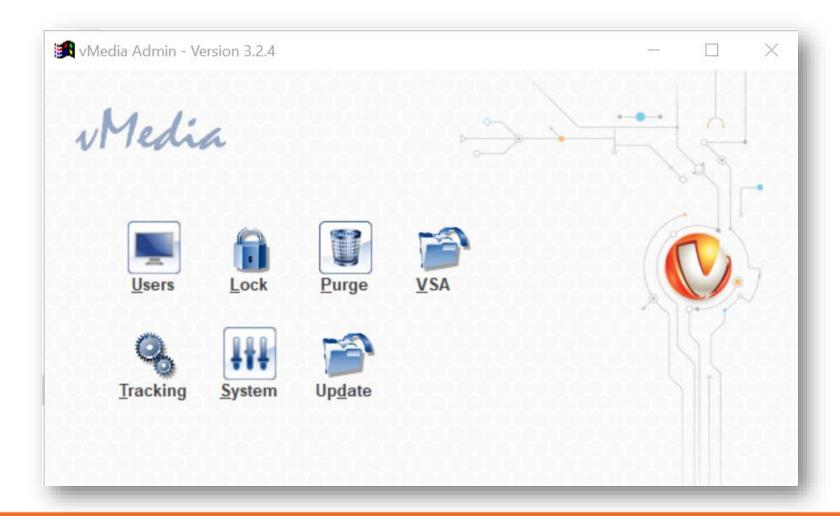


vAdmin.exe

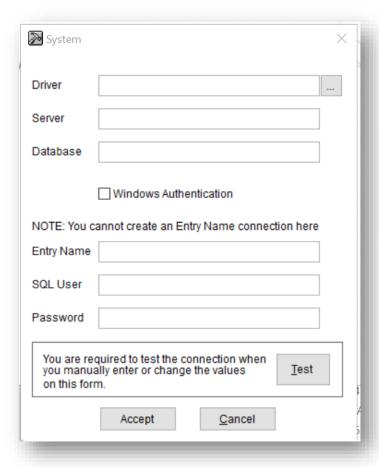
- Users
 - List Active Users in vMedia
- Lock
 - Force users to exit vMedia
 - Schedule in Advance!
- Purge
 - Purge Usage Log File
- VSA
 - Define the location for VSA point to Collection-Master or Q-LawE
- Tracking
 - User Tracking options
- Update
 - When appropriate, update SQL Server stored procedures
 - Currently Version 1.2.1

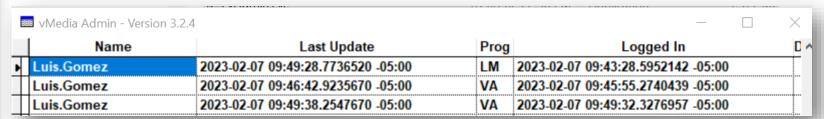


vAdmin

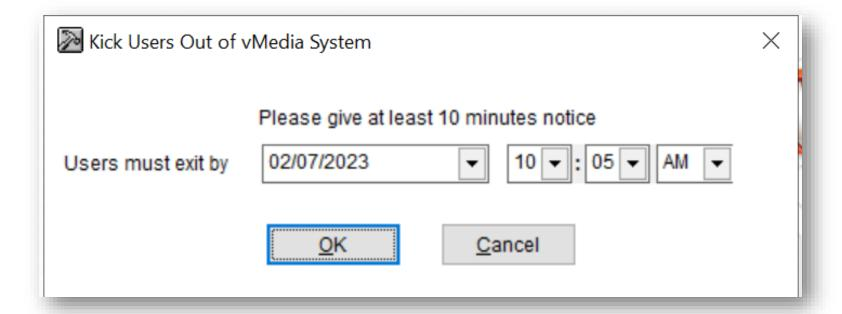


UserTrack

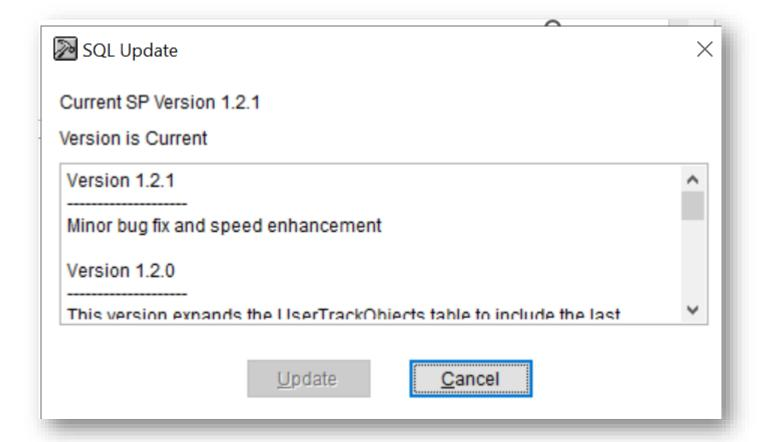




Lock



Update



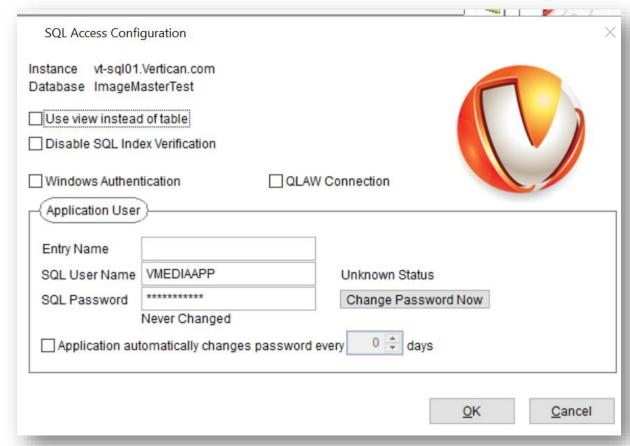
Cosmetics & Usability

- vMedia Menu re-arranged
- Client Communication in App Messaging (CCAM)

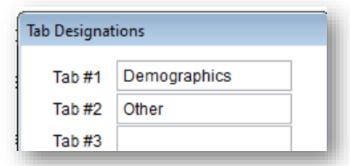


SQL Server Databases

- DB Configuration
 - Global Settings
 - SQL Server Options
- Disable SQL Index Verification
 - Buyer Beware, you own the indexes!
- Windows Authentication
 - New Application User
 - End users no longer need to have their own SQL Server Rights
 - Automatic password changes (No one, even the admin knows the password!)
 - DSNX Encrypted DSN Entry!



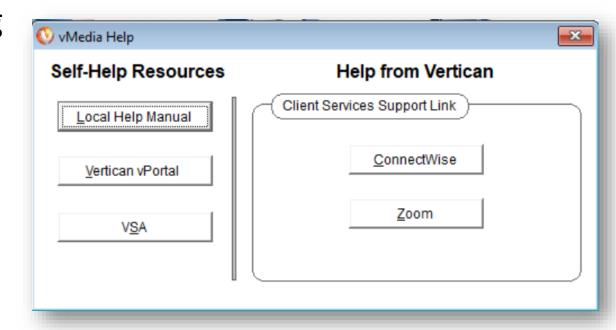
DB Config – Index Field Editor



Confliquiation (CF) TableEXISTS- Last Modified. 2112023			
Index Field Editor		Data Entry	
Index Fields	Selected Fi	» File Number	
FILENO A	Field N	» Document Date	
CMT		» Document Description	
LLCODE	Default \	Document Code	▼
DOCKETNO	Data Entry Pro	> Forwarder File Number	
CLIENT DEBTOR	Dietura Claus	Docket Number	
CREDITOR	Picture Clausi @AK	» Forwarder (provided by CM)	
FWREFNO	<u>V</u> alidation / Fie	Debtor (prov. by CM)	
COFILENO D1_SSN		Creditor (prov. by CM)	
TRAKFNO	Display Field	Forwarder Reference Number	
FORWNO DILTYPE		> Trak File #	
OMFILENO DOCID	Selected Fig	DOCID	
	Selected Fit		
Default Sort Order	<u>A</u> dd 1	Demographics Other	
Ok Cancel			

Vertican Support Access (VSA)

- vMedia piggy backs on your existing Collection-Master VSA.
- In vMediaAdmin, point to the VSA application and it will share the same application.
- If appropriate, Client Success can help to setup a "Standalone" VSA for vMedia.



vDiagnostics.exe

Self Contained Diagnostic tool

Client Success has been "Hand Delivering" for vMedia 2.9.x users

Buttons

- Licensing Provides VLM vMedia Licensing Information
- SQL Provides details about the vMedia / SQL Server information
- Environment Displays system details about the workstation as well as Imaster.ini
- Scanning Provides information about the scanner
- Report Comprehensive test, creates a report running all of the tabs
 - vDiagnostics_Report.txt

The Mastermind Series

To learn about upcoming trainings:

https://vertican.tech/mastermind/

To view past trainings:

https://vimeo.com/vertican/

Scan here to view upcoming and previous Mastermind sessions!





Previously Submitted Questions

- How do you diary in a file in CLS from a scanned document?
 - In vMedia populate LLCODE with an "X-Letter" and use that to diary the claim.
- I would like to know how to create drop down menus for the document code, document description, debtor and creditor fields
 - Database Configurator Preset List / Drop-down Editing
- Firm is wanting to automate sending court documents to our clients to the extent possible. Any guidance on how to do this would be extremely helpful.